# Lamex

## Office & Showroom

### Shanghai

8/F, Greentech Tower No. 436 Hengfeng Road, Jingan District Shanghai 200070 Tel: (86) 21 6278 8888

#### Beijing

Building G6, C Cube Youth Cultural and Creative Park Guangqu Road, Chaoyang District Beijing 100020 Tel: (86) 10 8521 7588

#### Guangzhou

Unit 2, 22/F, Jun Lin Building No. 285 Forest and East Road, Tianhe District Guangzhou, Guangdong Province 510610 Tel: (86) 20 3892 2422

#### Shenzhen

Unit 4803A, Tower 1, Excellence Century Center Fuhua Third Road, Futian Central District, Shenzher Guangdong Province 518048 Tel: (86) 769 8203 1111 ext 31018

#### Dongguan

191 Huan Shi East Road Tangxia Town, Dongguan Guangdong Province 523712 Tel: (86) 769 8203 1111

#### Hong Kong

26/F, FOYER, 625 King's Road North Point, Hong Kong Tel: (852) 2828 6888

#### HNI Singapore

100H Pasir Panjang Road #05-03 OC@Pasir Panjang Singapore 118524 Tel: (65) 6817 8750

# 分行及展厅

#### ⊢海

上海市静安区恒丰路436号 环智国际大厦8层 邮政编码: 200070 电话: (86) 21 6278 8888

#### 北京

比京市朝阳区广渠路C立方青年文创园G6单元 驱动境积:100020

邮政编码:100020 电话:(86)10 8521 7588

#### 广小

广东省广州市天河区林和东路285号 峻林大厦22层02单元 邮政编码:510610 电话:(86)2038922422

#### 深圳

广东省深圳市福田中心区福华三路 卓越世纪中心1号楼4803A单元 邮政编码: 518048 电话: (86) 769 8203 1111 ext 31018

#### 东莞

广东省东莞市塘厦镇 环市东路191号 邮政编码:523712 电话:(86)76982031117

#### 香港

香港北角英皇道625号26楼 电话:(852)28286888

# Service Hotline

Mainland China: (86) 800 820 6073 | (86) 400 686 8073 Hong Kong & Asia Pacific: (852) 2828 6000

# 客户服务热线

中国大陆: (86) 800 820 6073 | (86) 400 686 8073 香港及亚太区: (852) 2828 6000





2022\_01

# .



Lamex



GRANDE<sup>™</sup> 君和

Building a diversified office space 构建多元化办公空间

The Grande series is a distinctive office collection that mixes innovative utility with modern good looks. Uniquely designed for high-level enterprising directors and senior managers tasked with important administrative responsibilities, the series allows for smart configurations tailored to your individual working style. With its wide range of accessories, the Grande is an office solution that allows for maximum productivity, thereby helping your company reach the top.

君和行政办公系列,是专为企业董事及高级 管理人员度身定制的多元化办公平台。全面 的办公配件提供了多样化的组合可能,君和 将为您提供最适合的办公室搭配解决方案。



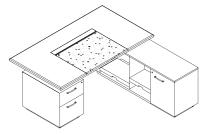




# **Statement of Line**

# 详细说明

#### Main Desk 主桌



Executive desk w/ pedestal, return cabinet (w/ CPU rack) 主桌,连抽屉柜及边柜 (带主机箱柜)

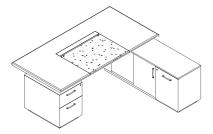
return at right 边桌在右边

GDCR1818(C/H) ( ) - W1800 x D1880 x H750 GDCR2018(C/H) ( ) - W2000 x D1880 x H750 GDCR2220(C/H) ( ) - W2200 x D2000 x H750 GDCR2420(C/H) ( ) - W2400 x D2000 x H750

return at le 边桌在左边

GDCL1818(C/H) ( ) - W1800 x D1880 x H750 GDCL2018(C/H) ( ) - W2000 x D1880 x H750 GDCL2220(C/H) ( ) - W2200 x D2000 x H750 GDCL2420(C/H) ( ) - W2400 x D2000 x H750

Remark: C=China socket; H=HK socket 备注: C=中国制式插座; H=香港制式插座



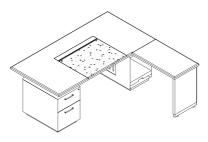
Executive desk w/ pedestal, return cabinet (w/ slider door) 主桌,连抽屉柜及边柜 (带移门柜)

return at right

GDSR1818(C/H) ( ) - W1800 x D1880 x H750 GDSR2018(C/H) ( ) - W2000 x D1880 x H750 GDSR2220(C/H) ( ) - W2200 x D2000 x H750 GDSR2420(C/H) ( ) - W2400 x D2000 x H750

Telum al lei 边点在左边

GDSL1818(C/H) ( ) - W1800 x D1880 x H750 GDSL2018(C/H) ( ) - W2000 x D1880 x H750 GDSL2220(C/H) ( ) - W2200 x D2000 x H750 GDSL2420(C/H) ( ) - W2400 x D2000 x H750



Executive desk w/ pedestal, return 主桌,连抽屉柜及边桌

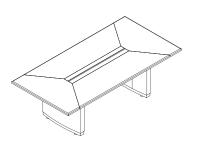
return at righ

GDRR1818(C/H) ( ) - W1800 x D1880 x H750 GDRR2018(C/H) ( ) - W2000 x D1880 x H750 GDRR2220(C/H) ( ) - W2200 x D2000 x H750 GDRR2420(C/H) ( ) - W2400 x D2000 x H750

return at left 边桌在左边

GDRL1818(C/H) ( ) - W1800 x D1880 x H750 GDRL2018(C/H) ( ) - W2000 x D1880 x H750 GDRL2220(C/H) ( ) - W2200 x D2000 x H750 GDRL2420(C/H) ( ) - W2400 x D2000 x H750

# Conference Table 会议桌



Conference table (rectangle) 长方形会议桌

GDCT2010(C/H) ( ) - W2000 x D1000 x H750 GDCT2412(C/H) ( ) - W2400 x D1200 x H750 GDCT2812(C/H) ( ) - W2800 x D1200 x H750 GDCT3014(C/H) ( ) - W3000 x D1400 x H750 \*W=3000MM,3pcs Legs

Remark: C=China socket; H=HK socket 备注: C=中国制式插座; H=香港制式插座

## High Cabinet 高柜



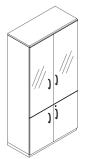
High cabinet, wooden doors without coat hanger 高柜,木门,无挂衣架

GDC2010W ( ) - W1000 x D470 x H2030



High cabinet, wooden doors with coat hanger 高柜,木门,带挂衣架

GDC2010WH ( ) - W1000 x D470 x H2030



High cabinet, wooden doors & glass doors 高柜,下木门,上玻璃门

GDC2010G ( ) - W1000 x D470 x H2030

#### Low Cabinet 矮柜



Low cabinet, wooden doors 矮柜,木门

GDC0710W ( ) - W1000 x D470 x H760



Low cabinet, wooden doors w/ drawers 矮柜,带抽屉柜,木门

GDC0715W ( ) - W1500 x D470 x H760

# Veneer 木皮颜色



DW-FLMCP/OP Dark Walnut

深胡桃木色



RW-FLMCP/OP Rosewood 花梨木色



WN-SLMCP/OP Walnut

桃木色



MG-FLMCP/OP Mahogany 桃花芯木色




WR-SLMOP Walnut Crowr 山纹胡桃木色



RS-SLMCP Red Sandalwood

紫檀木色



DC-SLMCP Dark Cypress 鸟柏木色